





An Extension to Make Products into Batches

Bridge Batchcode is a module to organize products into different batches and set quantity and expiry date for each batch. After an order being placed, the Admin can choose any of the batches to ship the product. The quantity automatically gets deducted from that batch, helping the Admin to manage products in different batches efficiently. The extension also helps the Admin to search the orders placed in each batch and track customers who purchased product from specific batches.

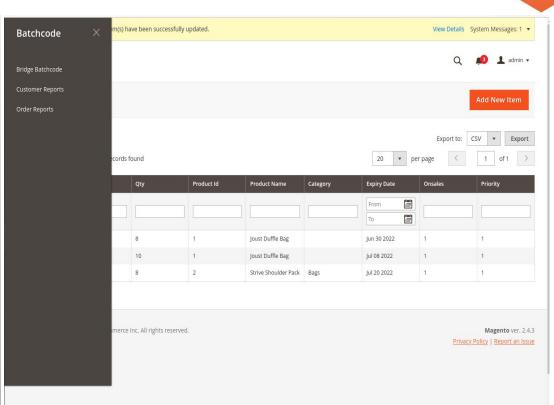




MENU

Go to Admin panel -> Batchcode



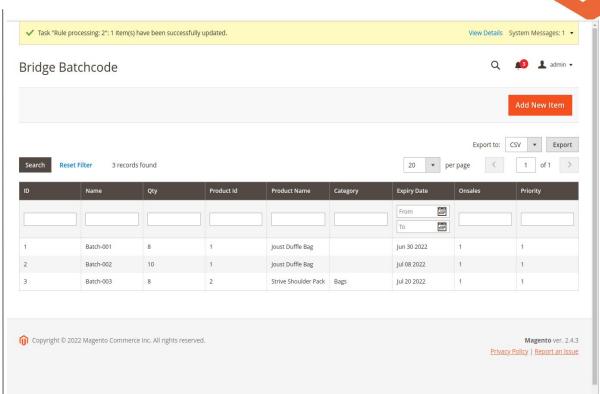




Batchcode

This page will list all the Batchcodes, products and quantities.







admin ▼

Magento ver. 2.4.3 Privacy Policy | Report an Issue

Save and Continue Edit

Add new Batchcode

Here we can add new Batchcode with Name, Quantity, Category, Product Name and Expiry Date. Here the product can be filtered by category.



Bridge Batchcode

Item Information

Name *

Quantity *

Selected Category

ITEM

Item Information



← Back

Action

Best Way - Table Rate

Carrier

Total Shipping Charges: \$15.00

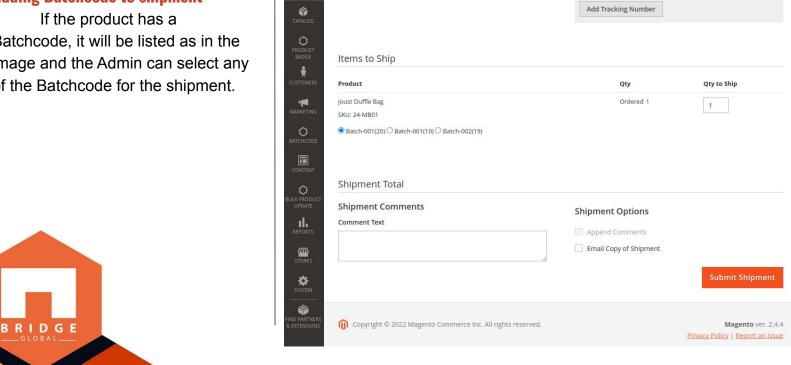
Title

Number

Reset

Adding Batchcode to shipment

Batchcode, it will be listed as in the image and the Admin can select any of the Batchcode for the shipment.



New Shipment

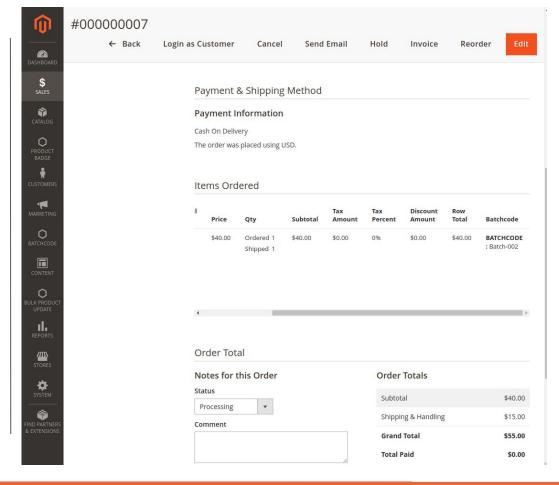
The order was placed using USD.

Cash On Delivery

2

\$

After shipment generation, the selected Batchcode will be listed against each item.

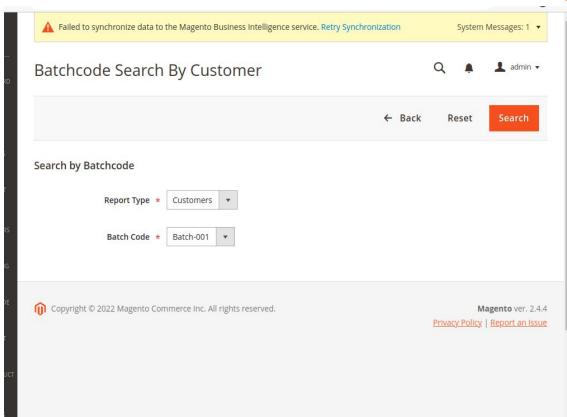








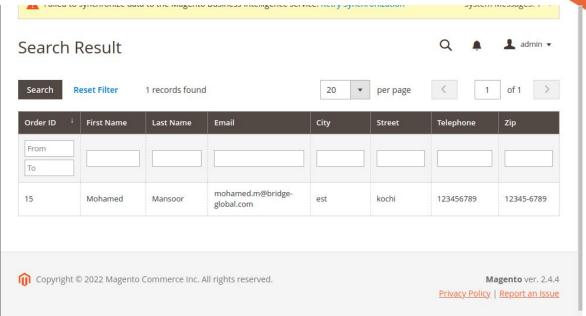
Here, we can search customers who purchased product and shipped from a certain Batchcode.







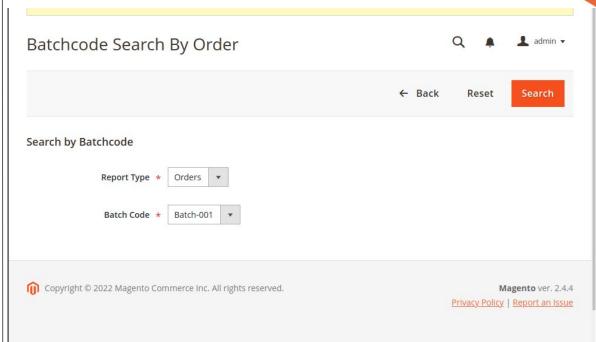
The list of customers who purchased from a certain Batchcode







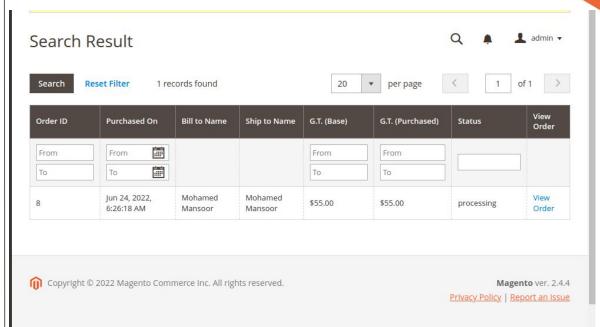
In Search By Order page, we can take list of all orders which are related to the selected Batchcode.







Orders from a specific Batchcode will be listed here.







THANK YOU